



IHCeasy NR3C1 Ready-To-Use IHC Kit

Catalog Number: KHC1507

General Information

Sample type: FFPE tissue Cited sample type: Reactivity: Human, Mouse, Rat Cited Reactivity: Assay type: Immunohistochemistry Primary antibody type: Mouse Monoclonal

Secondary antibody type: Polymer-HRP-Goat anti-Mouse

Kit Component

Component	Size	Concentration
Antigen Retrieval Buffer	100 mL	50×
Washing Buffer	100 mL ×2	20×
Blocking Buffer	5 mL	RTU
Primary Antibody	5 mL	RTU
Secondary Antibody	5 mL	RTU
Chromogen Component A	0.2 mL	RTU
Chromogen Component B	4 mL	RTU
Signal Enhancer	5 mL	RTU
Counter Staining Reagent	5 mL	RTU
Mounting Media	5 mL	RTU
Control Slide	1 slide (Optional)	FFPE
Datasheet	1 Copy	
Manual	1 Copy	

Storage Instructions

All the reagents are stored at 2-8°C. The kit is stable for 6 months from the date of receipt.

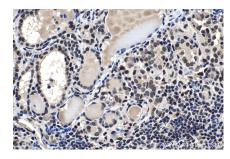
Background

NR3C1 is a receptor for glucocorticoids, which owns a dual mode of action: as a transcription factor that binds to glucocorticoid response elements (GRE) and as a modulator of other transcription factors. It is involved in cell proliferation and differentiation and specifically implicated in newborn birth weight, thus providing a biological mechanism by which NR3C1 expression may influence birth weight.

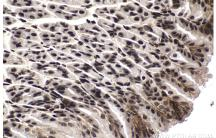
Synonyms

 $GCCR, GCR, Glucocorticoid\ receptor, GR, GRL, NR3C1$

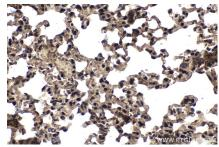
Selected Validation Data



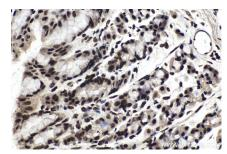
Immunohistochemical analysis of paraffinembedded human thyroid cancer tissue slide using KHC1507 (NR3C1 IHC Kit).



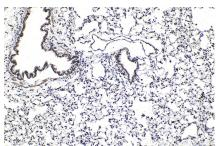
Immunohistochemical analysis of paraffinembedded mouse stomach tissue slide using KHC1507 (NR3C1 IHC Kit).



Immunohistochemical analysis of paraffinembedded mouse lung tissue slide using KHC1507 (NR3C1 IHC Kit).



Immunohistochemical analysis of paraffinembedded rat stomach tissue slide using KHC1507 (NR3C1 IHC Kit).



Immunohistochemical analysis of paraffinembedded rat lung tissue slide using KHC1507 (NR3C1 IHC Kit).