



IHCeasy POLR2C Ready-To-Use IHC Kit

Catalog Number: KHC1544

General Information

Sample type: FFPE tissue Cited sample type: Reactivity: Human, Mouse, Rat Cited Reactivity: Assay type: Immunohistochemistry Primary antibody type: Rabbit Polyclonal

Secondary antibody type: Polymer-HRP-Goat anti-Rabbit

Kit Component

Antigen Retrieval Buffer 100 mL	50×
Washing Buffer 100 mL × 2	20×
Blocking Buffer 5 mL	RTU
Primary Antibody 5 mL	RTU
Secondary Antibody 5 mL	RTU
Chromogen Component A 0.2 mL	RTU
Chromogen Component B 4 mL	RTU
Signal Enhancer 5 mL	RTU
Counter Staining Reagent 5 mL	RTU
Mounting Media 5 mL	RTU
Control Slide 1 slide (Optional)	FFPE
Datasheet 1 Copy	
Manual 1 Copy	

Storage Instructions

All the reagents are stored at 2-8°C. The kit is stable for 6 months from the date of receipt.

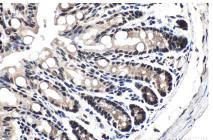
Synonyms

hRPB33, hsRPB3, POLR2C, RNA polymerase II subunit 3, RNA polymerase II subunit B3, RPB3, RPB31, RPB33

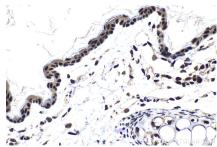
Selected Validation Data



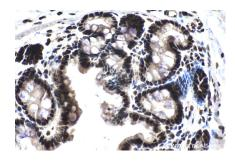
Immunohistochemical analysis of paraffinembedded human urothelial carcinoma tissue slide using KHC1544 (POLR2C IHC Kit).



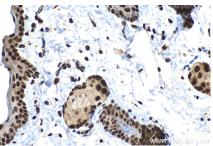
Immunohistochemical analysis of paraffinembedded mouse colon tissue slide using KHC1544 (POLR2C IHC Kit).



Immunohistochemical analysis of paraffinembedded mouse skin tissue slide using KHC1544 (POLR2C IHC Kit).



Immunohistochemical analysis of paraffinembedded rat colon tissue slide using KHC1544 (POLR2C IHC Kit).



Immunohistochemical analysis of paraffinembedded rat skin tissue slide using KHC1544 (POLR2C IHC Kit).