



IHCeasy VHL Ready-To-Use IHC Kit

Catalog Number: KHC1592

General Information

Sample type: FFPE tissue Cited sample type: Reactivity: Human, Mouse, Rat Cited Reactivity: Assay type: Immunohistochemistry Primary antibody type: Rabbit Polyclonal

Secondary antibody type: Polymer-HRP-Goat anti-Rabbit

Kit Component

Component	Size	Concentration
Antigen Retrieval Buffer	100 mL	50×
Washing Buffer	100 mL ×2	20×
Blocking Buffer	5 mL	RTU
Primary Antibody	5 mL	RTU
Secondary Antibody	5 mL	RTU
Chromogen Component A	0.2 mL	RTU
Chromogen Component B	4 mL	RTU
Signal Enhancer	5 mL	RTU
Counter Staining Reagent	5 mL	RTU
Mounting Media	5 mL	RTU
Control Slide	1 slide (Optional)	FFPE
Datasheet	1 Copy	
Manual	1 Copy	

Storage Instructions

All the reagents are stored at 2-8°C. The kit is stable for 6 months from the date of receipt.

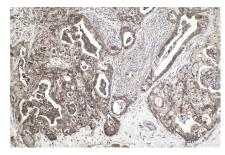
Background

VHL (von Hippel-Lindau tumor suppressor) gene was identified as the tumor suppressor gene whose germ line mutations are associated with the inherited von Hippel-Lindau cancer syndrome. VHL patients develop a wide variety of tumors including retinal angioma, central nervous system hemangioblastoma, pheochromocytoma, and renal clear cell carcinoma. VHL localizes predominantly to the cytoplasmic compartment but engages in a dynamic nuclear-cytoplasmic shuttle.

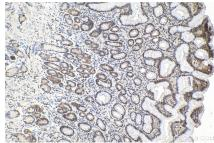
Synonyms

HRCA1, Protein G7, pVHL, RCA1, VHL, VHL1

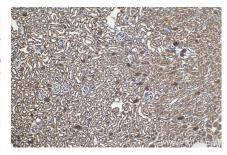
Selected Validation Data



Immunohistochemical analysis of paraffinembedded human pancreas cancer tissue slide using KHC1592 (VHL IHC Kit).



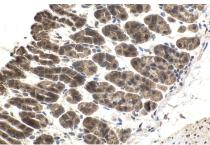
Immunohistochemical analysis of paraffinembedded human stomach cancer tissue slide using KHC1592 (VHL IHC Kit).



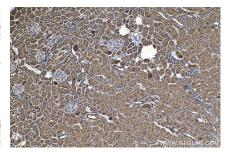
Immunohistochemical analysis of paraffinembedded mouse kidney tissue slide using KHC1592 (VHL IHC Kit).



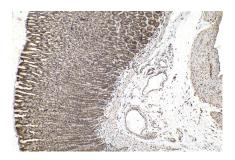
Immunohistochemical analysis of paraffinembedded mouse skeletal muscle tissue slide using KHC1592 (VHL IHC Kit).



Immunohistochemical analysis of paraffinembedded mouse stomach tissue slide using KHC1592 (VHL IHC Kit).



Immunohistochemical analysis of paraffinembedded rat kidney tissue slide using KHC1592 (VHL IHC Kit).



Immunohistochemical analysis of paraffinembedded rat stomach tissue slide using KHC1592 (VHL IHC Kit).