



IHCeasy FOXO4 Ready-To-Use IHC Kit

Catalog Number: KHC1656

General Information

Sample type: FFPE tissue Cited sample type: Reactivity: Human, Mouse, Rat Cited Reactivity: Assay type: Immunohistochemistry Primary antibody type: Rabbit Polyclonal

Secondary antibody type: Polymer-HRP-Goat anti-Rabbit

Kit Component

Antigen Retrieval Buffer 100 mL	50×
Washing Buffer 100 mL × 2	20×
Blocking Buffer 5 mL	RTU
Primary Antibody 5 mL	RTU
Secondary Antibody 5 mL	RTU
Chromogen Component A 0.2 mL	RTU
Chromogen Component B 4 mL	RTU
Signal Enhancer 5 mL	RTU
Counter Staining Reagent 5 mL	RTU
Mounting Media 5 mL	RTU
Control Slide 1 slide (Optional)	FFPE
Datasheet 1 Copy	
Manual 1 Copy	

Storage Instructions

All the reagents are stored at 2-8°C. The kit is stable for 6 months from the date of receipt.

Background

FOXO4, also named as AFX, AFX1 and MLLT7, is a transcription factor which involved in the regulation of the insulin signaling pathway. It binds to insulin-response elements (IREs) and can activate transcription of IGFBP1. FOXO down-regulates expression of HIF1A and suppresses hypoxia-induced transcriptional activation of HIF1A-modulated genes. It is involved in negative regulation of the cell cycle. A chromosomal aberration involving FOXO4 is found in acute leukemias. Primary antibody in this kit can recognize isoform 1 and isoform Zeta of FOXO4.

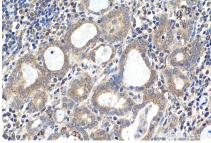
Synonyms

AFX, AFX1, forkhead box O4, Forkhead box protein O4, FOXO4, MLLT7

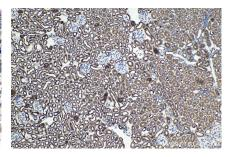
Selected Validation Data



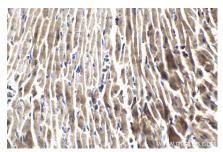
Immunohistochemical analysis of paraffinembedded human oesophagus cancer tissue slide using KHC1656 (FOXO4 IHC Kit).



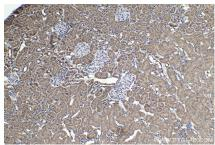
Immunohistochemical analysis of paraffinembedded human thyroid cancer tissue slide using KHC1656 (FOXO4 IHC Kit).



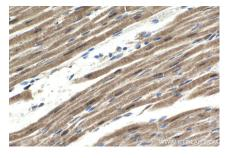
Immunohistochemical analysis of paraffinembedded mouse kidney tissue slide using KHC1656 (FOXO4 IHC Kit).



Immunohistochemical analysis of paraffinembedded mouse heart tissue slide using KHC1656 (FOXO4 IHC Kit).



Immunohistochemical analysis of paraffinembedded rat kidney tissue slide using KHC1656 (FOXO4 IHC Kit).



Immunohistochemical analysis of paraffinembedded rat heart tissue slide using KHC1656 (FOXO4 IHC Kit).