



IHCeasy PRKCD Ready-To-Use IHC Kit

Catalog Number: KHC1676

General Information

Sample type: FFPE tissue Cited sample type: Reactivity: Human, Mouse, Rat Cited Reactivity: Assay type: Immunohistochemistry Primary antibody type: Mouse Monoclonal

Secondary antibody type: Polymer-HRP-Goat anti-Mouse

Kit Component

Component	Size	Concentration
Antigen Retrieval Buffer	100 mL	50×
Washing Buffer	100 mL ×2	20×
Blocking Buffer	5 mL	RTU
Primary Antibody	5 mL	RTU
Secondary Antibody	5 mL	RTU
Chromogen Component A	0.2 mL	RTU
Chromogen Component B	4 mL	RTU
Signal Enhancer	5 mL	RTU
Counter Staining Reagent	5 mL	RTU
Mounting Media	5 mL	RTU
Control Slide	1 slide (Optional)	FFPE
Datasheet	1 Copy	
Manual	1 Copy	

Storage Instructions

All the reagents are stored at 2-8°C. The kit is stable for 6 months from the date of receipt.

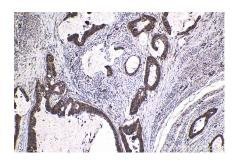
Background

PKC Delta(PRKCD) is a member of the PKC family, a phospholipid-dependent family of serine/threonine kinases, and is present in human neutrophils. Novel PKCs (PRKCD, PRKCE, PRKCH and PRKCQ) are calcium-insensitive, but activated by diacylglycerol (DAG) and phosphatidylserine. PKCδ is activated by inflammatory mediators involved in the inflammatory response including lipopolysaccharide (LPS), tumor necrosis factor (TNF) and interleukin-1 (IL-1). PKCδ activation requires multi-phosphorylation steps which triggers translocation from the cell cytosol to different subcellular compartments.

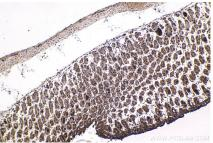
Synonyms

MAY1, PKCD, PRKCD, Protein kinase C delta type, protein kinase C, delta

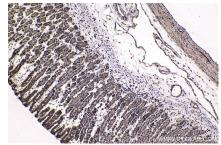
Selected Validation Data



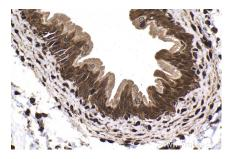
Immunohistochemical analysis of paraffinembedded human urothelial carcinoma tissue slide using KHC1676 (PRKCD IHC Kit).



Immunohistochemical analysis of paraffinembedded mouse stomach tissue slide using KHC1676 (PRKCD IHC Kit).



Immunohistochemical analysis of paraffinembedded rat stomach tissue slide using KHC1676 (PRKCD IHC Kit).



Immunohistochemical analysis of paraffinembedded rat bladder tissue slide using KHC1676 (PRKCD IHC Kit).



Immunohistochemical analysis of paraffinembedded rat adrenal gland tissue slide using KHC1676 (PRKCD IHC Kit).