



IHCeasy KPNB1 Ready-To-Use IHC Kit

Catalog Number: KHC1742

General Information

Sample type: FFPE tissue Cited sample type: Reactivity: Human, Mouse, Rat Cited Reactivity: Assay type: Immunohistochemistry Primary antibody type: Rabbit Polyclonal

Secondary antibody type: Polymer-HRP-Goat anti-Rabbit

Kit Component

Antigen Retrieval Buffer 100 mL	50×
Washing Buffer 100 mL × 2	20×
Blocking Buffer 5 mL	RTU
Primary Antibody 5 mL	RTU
Secondary Antibody 5 mL	RTU
Chromogen Component A 0.2 mL	RTU
Chromogen Component B 4 mL	RTU
Signal Enhancer 5 mL	RTU
Counter Staining Reagent 5 mL	RTU
Mounting Media 5 mL	RTU
Control Slide 1 slide (Optional)	FFPE
Datasheet 1 Copy	
Manual 1 Copy	

Storage Instructions

All the reagents are stored at 2-8°C. The kit is stable for 6 months from the date of receipt.

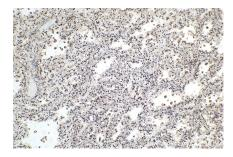
Background

Importin beta1, also known karyopherin beta or KPNB1, is a nuclear transport receptor that plays a key role in the nuclear import process. Importin beta1 and importin alpha work in concert to transport cargo into the nucleus, functioning as an essential component of the classical nuclear localization signal (NLS) pathway. Elevated expression of importin beta1 has been found in cervical tumors.

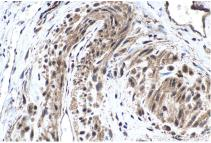
Synonyms

IMB1, Impnb, Importin 90, Importin Beta, Importin subunit beta 1, IPO1, IPOB, karyopherin (importin) beta 1, Karyopherin subunit beta 1, KPNB1, NTF97, Nuclear factor p97, PTAC97

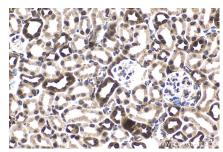
Selected Validation Data



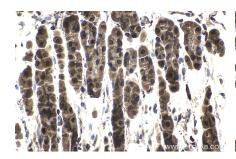
Immunohistochemical analysis of paraffinembedded human lung cancer tissue slide using KHC1742 (KPNB1 IHC Kit).



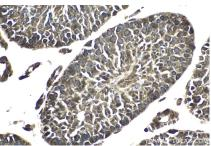
Immunohistochemical analysis of paraffinembedded human cervical cancer tissue slide using KHC1742 (KPNB1 IHC Kit).



Immunohistochemical analysis of paraffinembedded mouse kidney tissue slide using KHC1742 (KPNB1 IHC Kit).



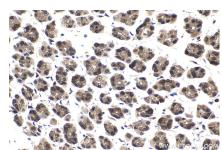
Immunohistochemical analysis of paraffinembedded mouse stomach tissue slide using KHC1742 (KPNB1 IHC Kit).



Immunohistochemical analysis of paraffinembedded mouse testis tissue slide using KHC1742 (KPNB1 IHC Kit).



Immunohistochemical analysis of paraffinembedded rat kidney tissue slide using KHC1742 (KPNB1 IHC Kit).



Immunohistochemical analysis of paraffinembedded rat stomach tissue slide using KHC1742 (KPNB1 IHC Kit).



Immunohistochemical analysis of paraffinembedded rat testis tissue slide using KHC1742 (KPNB1 IHC Kit).