



# IHCeasy PEG10 Ready-To-Use IHC Kit

Catalog Number: KHC1806

**General Information** 

Sample type: FFPE tissue Cited sample type: Reactivity: Human, Mouse, Rat Cited Reactivity: Assay type: Immunohistochemistry Primary antibody type: Rabbit Polyclonal

Secondary antibody type: Polymer-HRP-Goat anti-Rabbit

#### Kit Component

Antigen Retrieval Buffer 100 mL	50×
Washing Buffer 100 mL × 2	20×
Blocking Buffer 5 mL	RTU
Primary Antibody 5 mL	RTU
Secondary Antibody 5 mL	RTU
Chromogen Component A 0.2 mL	RTU
Chromogen Component B 4 mL	RTU
Signal Enhancer 5 mL	RTU
Counter Staining Reagent 5 mL	RTU
Mounting Media 5 mL	RTU
Control Slide 1 slide (Optional)	FFPE
Datasheet 1 Copy	
Manual 1 Copy	

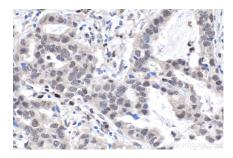
### **Storage Instructions**

All the reagents are stored at 2-8°C. The kit is stable for 6 months from the date of receipt.

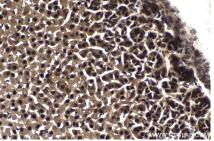
## Synonyms

Edr, HB 1, KIAA1051, Mar2, Mart2, MEF3 like protein 1, MEF3L, MEF3L1, paternally expressed 10, PEG10, RGAG3, Ty3/Gypsy like protein

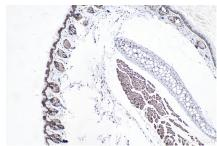
#### **Selected Validation Data**



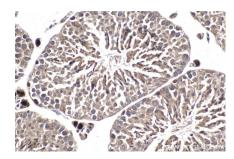
Immunohistochemical analysis of paraffinembedded human lung cancer tissue slide using KHC1806 (PEG10 IHC Kit).



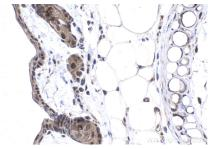
Immunohistochemical analysis of paraffinembedded mouse adrenal gland tissue slide using KHC1806 (PEG10 IHC Kit).



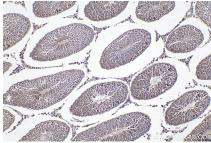
Immunohistochemical analysis of paraffinembedded mouse skin tissue slide using KHC1806 (PEG10 IHC Kit).



Immunohistochemical analysis of paraffinembedded mouse testis tissue slide using KHC1806 (PEG10 IHC Kit).



Immunohistochemical analysis of paraffinembedded rat skin tissue slide using KHC1806 (PEG10 IHC Kit).



Immunohistochemical analysis of paraffinembedded rat testis tissue slide using KHC1806 (PEG10 IHC Kit).