



# IHCeasy CDC73 Ready-To-Use IHC Kit

Catalog Number: KHC1814

General Information

Sample type: FFPE tissue Cited sample type: Reactivity: Human, Mouse, Rat Cited Reactivity: Assay type: Immunohistochemistry Primary antibody type: Mouse Monoclonal

Secondary antibody type: Polymer-HRP-Goat anti-Mouse

#### Kit Component

Component	Size	Concentration
Antigen Retrieval Buffer	100 mL	50×
Washing Buffer	100 mL ×2	20×
Blocking Buffer	5 mL	RTU
Primary Antibody	5 mL	RTU
Secondary Antibody	5 mL	RTU
Chromogen Component A	0.2 mL	RTU
Chromogen Component B	4 mL	RTU
Signal Enhancer	5 mL	RTU
Counter Staining Reagent	5 mL	RTU
Mounting Media	5 mL	RTU
Control Slide	1 slide (Optional)	FFPE
Datasheet	1 Copy	
Manual	1 Copy	

## **Storage Instructions**

All the reagents are stored at 2-8°C. The kit is stable for 6 months from the date of receipt.

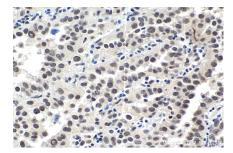
## Background

Parafibromin is a product of the hyperparathyroidism-jaw tumor syndrome gene HRPT2/CDC73, a putative tumor suppressor gene recently implicated in the autosomal dominant hyperparathyroidism-jaw tumor familial cancer syndrome, sporadic parathyroid cancer, and a minority of families with isolated hyperparathyroidism. Defects in CDC73 are causes of hyperparathyroidism type 1 (HRPT1) and hyperparathyroidism type 2 (HRPT2) as well as parathyroid carcinoma (PRTC). Tumor suppressor parafibromin to the transcription elongation and RNA processing pathway as a PAF1 complex- and RNA polymerase II-bound protein. Besides, parafibromin is also involved in post-transcriptional control pathways. Recent report has revealed that pathogenic mutation, such as CDC73 gene mutation, is able to affect histone monoubiquitination.

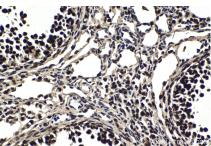
### Synonyms

 ${\tt C1orf28, CDC73, HPT JT, HRPT2, HRPT2; CDC73, Hyperparathyroidism\ 2\ protein, Parafibromin}$ 

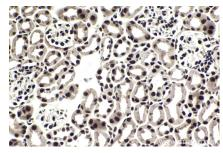
## Selected Validation Data



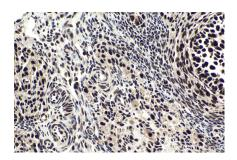
Immunohistochemical analysis of paraffinembedded human lung cancer tissue slide using KHC1814 (CDC73 IHC Kit).



Immunohistochemical analysis of paraffinembedded mouse ovary tissue slide using KHC1814 (CDC73 IHC Kit).



Immunohistochemical analysis of paraffinembedded mouse kidney tissue slide using KHC1814 (CDC73 IHC Kit).



Immunohistochemical analysis of paraffinembedded rat ovary tissue slide using KHC1814 (CDC73 IHC Kit).