



IHCeasy ARMC8 Ready-To-Use IHC Kit

Catalog Number: KHC1817

General Information

Sample type: FFPE tissue Cited sample type: Reactivity: Human, Mouse, Rat Cited Reactivity: Assay type: Immunohistochemistry Primary antibody type: Rabbit Polyclonal

Secondary antibody type: Polymer-HRP-Goat anti-Rabbit

Kit Component

Antigen Retrieval Buffer 100 mL	50×
Washing Buffer 100 mL × 2	20×
Blocking Buffer 5 mL	RTU
Primary Antibody 5 mL	RTU
Secondary Antibody 5 mL	RTU
Chromogen Component A 0.2 mL	RTU
Chromogen Component B 4 mL	RTU
Signal Enhancer 5 mL	RTU
Counter Staining Reagent 5 mL	RTU
Mounting Media 5 mL	RTU
Control Slide 1 slide (Optional)	FFPE
Datasheet 1 Copy	
Manual 1 Copy	

Storage Instructions

All the reagents are stored at 2-8°C. The kit is stable for 6 months from the date of receipt.

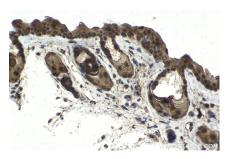
Background

Armadillo repeat-containing protein 8 (Armc8) is a key factor to regulate cell membrane adhesion complex through promoting a-catenin degradation. Armc8 expression was elevated during atypia-to-carcinoma progression and may be associated with cancer development of breast carcinoma.

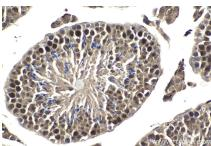
Synonyms

armadillo repeat containing 8, ARMC8, HSPC056, S863 2

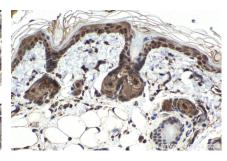
Selected Validation Data



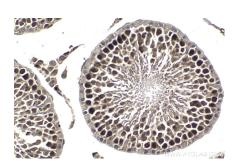
Immunohistochemical analysis of paraffinembedded mouse skin tissue slide using KHC1817 (ARMC8 IHC Kit).



Immunohistochemical analysis of paraffinembedded mouse testis tissue slide using KHC1817 (ARMC8 IHC Kit).



Immunohistochemical analysis of paraffinembedded rat skin tissue slide using KHC1817 (ARMC8 IHC Kit).



Immunohistochemical analysis of paraffinembedded rat testis tissue slide using KHC1817 (ARMC8 IHC Kit).