



IHCeasy AIFM2 Ready-To-Use IHC Kit

Catalog Number: KHC1901

General Information

Sample type: FFPE tissue Cited sample type: Reactivity: Human, Mouse, Rat Cited Reactivity: Assay type: Immunohistochemistry Primary antibody type: Rabbit Polyclonal

Secondary antibody type: Polymer-HRP-Goat anti-Rabbit

Kit Component

Component	Size	Concentration
Antigen Retrieval Buffer	100 mL	50×
Washing Buffer	100 mL ×2	20×
Blocking Buffer	5 mL	RTU
Primary Antibody	5 mL	RTU
Secondary Antibody	5 mL	RTU
Chromogen Component A	0.2 mL	RTU
Chromogen Component B	4 mL	RTU
Signal Enhancer	5 mL	RTU
Counter Staining Reagent	5 mL	RTU
Mounting Media	5 mL	RTU
Control Slide	1 slide (Optional)	FFPE
Datasheet	1 Copy	
Manual	1 Copy	

Storage Instructions

All the reagents are stored at 2-8°C. The kit is stable for 6 months from the date of receipt.

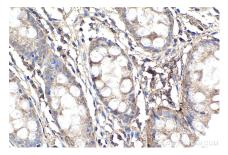
Background

The human AIFM2 protein (also known as FSP1 or AMID) is an apoptosis associated flavoprotein with a 6-hydroxy FAD cofactor. AIFM2 is a NAD(P)H-binding oxidoreductase with some sequence similarities to A1FM1 (formerly known as AIF, Apoptosis Inducing Factor), a mitochondrion-associated enzyme which relocates to the cell nucleus during apoptosis and is considered to be a key player in the progression of cell death.

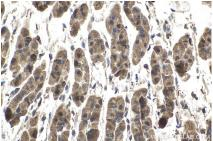
Synonyms

AIFM2, AIFM2/ FSP1, AMID, Apoptosis inducing factor 2, ferroptosis suppressor protein 1, FSP1, p53 responsive gene 3 protein, PRG3, RP11 367H5.2

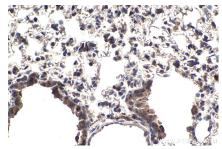
Selected Validation Data



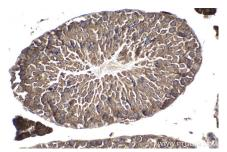
Immunohistochemical analysis of paraffinembedded human colon tissue slide using KHC1901 (AIFM2 IHC Kit).



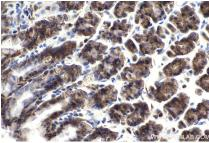
Immunohistochemical analysis of paraffinembedded mouse stomach tissue slide using KHC1901 (AIFM2 IHC Kit).



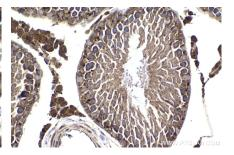
Immunohistochemical analysis of paraffinembedded mouse lung tissue slide using KHC1901 (AIFM2 IHC Kit).



Immunohistochemical analysis of paraffinembedded mouse testis tissue slide using KHC1901 (AIFM2 IHC Kit).



Immunohistochemical analysis of paraffinembedded rat stomach tissue slide using KHC1901 (AIFM2 IHC Kit).



Immunohistochemical analysis of paraffinembedded rat testis tissue slide using KHC1901 (AIFM2 IHC Kit).