



# IHCeasy DDX23 Ready-To-Use IHC Kit

Catalog Number: KHC1905

General Information

Sample type: FFPE tissue Cited sample type: Reactivity: Human, Mouse, Rat Cited Reactivity: Assay type: Immunohistochemistry Primary antibody type: Rabbit Polyclonal

Secondary antibody type: Polymer-HRP-Goat anti-Rabbit

#### Kit Component

Antigen Retrieval Buffer 100 mL	50×
Washing Buffer 100 mL × 2	20×
Blocking Buffer 5 mL	RTU
Primary Antibody 5 mL	RTU
Secondary Antibody 5 mL	RTU
Chromogen Component A 0.2 mL	RTU
Chromogen Component B 4 mL	RTU
Signal Enhancer 5 mL	RTU
Counter Staining Reagent 5 mL	RTU
Mounting Media 5 mL	RTU
Control Slide 1 slide (Optional)	FFPE
Datasheet 1 Copy	
Manual 1 Copy	

#### **Storage Instructions**

All the reagents are stored at 2-8°C. The kit is stable for 6 months from the date of receipt.

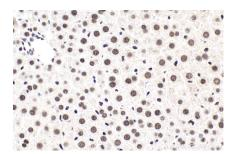
## Background

DEAD (Asp-Glu-Ala-Asp) box polypeptide 23 (DDX23, synonyms: prp28, MGC8416, U5-100K) is a member of the DEAD box protein family. DEAD box proteins, characterized by the conserved motif Asp-Glu-Ala-Asp (DEAD), are putative RNA helicases. They are implicated in a number of cellular processes involving alteration of RNA secondary structure, such as translation initiation, nuclear and mitochondrial splicing, and ribosome and spliceosome assembly. Based on their distribution patterns, some members of this family are believed to be involved in embryogenesis, spermatogenesis, and cellular growth and division. DDX23 is a component of the U5 snRNP complex; it may facilitate conformational changes in the spliceosome during nuclear pre-mRNA splicing.

## Synonyms

DDX23, DEAD box protein 23, prp28, PRP28 homolog, PRPF28, U5 100K, U5 100KD

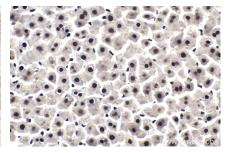
## **Selected Validation Data**



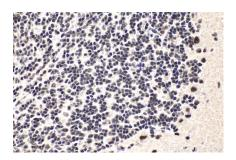
Immunohistochemical analysis of paraffinembedded mouse liver tissue slide using KHC1905 (DDX23 IHC Kit).



Immunohistochemical analysis of paraffinembedded mouse cerebellum tissue slide using KHC1905 (DDX23 IHC Kit).



Immunohistochemical analysis of paraffinembedded rat liver tissue slide using KHC1905 (DDX23 IHC Kit).



Immunohistochemical analysis of paraffinembedded rat cerebellum tissue slide using KHC1905 (DDX23 IHC Kit).