



IHCeasy PRPF19 Ready-To-Use IHC Kit

Catalog Number: KHC2000

General Information

Sample type: FFPE tissue Cited sample type: Reactivity: Human, Mouse, Rat Cited Reactivity: Assay type: Immunohistochemistry Primary antibody type: Rabbit Polyclonal

Secondary antibody type: Polymer-HRP-Goat anti-Rabbit

Kit Component

Component	Size	Concentration
Antigen Retrieval Buffer	100 mL	50×
Washing Buffer	100 mL ×2	20×
Blocking Buffer	5 mL	RTU
Primary Antibody	5 mL	RTU
Secondary Antibody	5 mL	RTU
Chromogen Component A	0.2 mL	RTU
Chromogen Component B	4 mL	RTU
Signal Enhancer	5 mL	RTU
Counter Staining Reagent	5 mL	RTU
Mounting Media	5 mL	RTU
Control Slide	1 slide (Optional)	FFPE
Datasheet	1 Copy	
Manual	1 Copy	

Storage Instructions

All the reagents are stored at 2-8°C. The kit is stable for 6 months from the date of receipt.

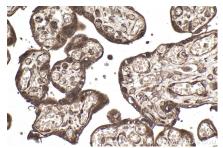
Background

PRPF19 is involved in several processes, including DNA damage checkpoint signaling; cellular protein metabolic process; and mRNA splicing, via spliceosome.

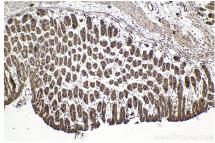
Synonyms

hPSO4, Nuclear matrix protein 200, Pre mRNA processing factor 19, PRP19, PRP19/PSO4 homolog, PRPF19, PSO4, Senescence evasion factor, SNEV, UBOX4

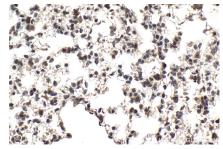
Selected Validation Data



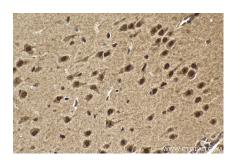
Immunohistochemical analysis of paraffinembedded human placenta tissue slide using KHC2000 (PRPF19 IHC Kit).



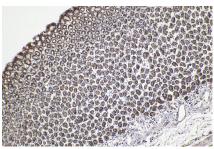
Immunohistochemical analysis of paraffinembedded mouse stomach tissue slide using KHC2000 (PRPF19 IHC Kit).



Immunohistochemical analysis of paraffinembedded mouse lung tissue slide using KHC2000 (PRPF19 IHC Kit).



Immunohistochemical analysis of paraffinembedded mouse brain tissue slide using KHC2000 (PRPF19 IHC Kit).



Immunohistochemical analysis of paraffinembedded rat stomach tissue slide using KHC2000 (PRPF19 IHC Kit).