

For Research Use Only

IHCeasy MTX1 Ready-To-Use IHC Kit

Catalog Number: KHC2430

General Information

Sample type: FFPE tissue Cited sample type: Reactivity: Human, Rat **Cited Reactivity:**

Assay typ Immunohistochemistry Primary antibody type: Rabbit Polyclonal Secondary antibody type: Polymer-HRP-Goat anti-Rabbit

Kit Component

Size	Concentration
100 mL	50×
100 mL ×2	20×
5 mL	RTU
5 mL	RTU
5 mL	RTU
0.2 mL	RTU
4 mL	RTU
5 mL	RTU
5 mL	RTU
5 mL	RTU
1 slide (Optional)	FFPE
1 Сору	
1 Сору	
	100 mL 100 mL ×2 5 mL 5 mL 5 mL 0.2 mL 4 mL 5 mL 5 mL 5 mL 5 mL 1 slide (Optional) 1 Copy

Storage Instructions

All the reagents are stored at 2-8°C. The kit is stable for 6 months from the date of receipt.

Background

METAXINs are proteins located in the outer membrane of the mammalian mitochondrion. METAXIN 1 was characterized firstly and was found to play a role in the import of mitochondrial precursor proteins. It may also play a role in the assembly of b-barrel proteins into the outer membrane METAXIN1 was reported to be essential for survival of the postimplantation mouse embryo. METAXIN 1 has multiple transcripts. Metaxin 1 interacts with metaxin 2, a novel related protein associated with the mammalian mitochondrial outer membrane and form complex in the mitochondrion outer membrane.

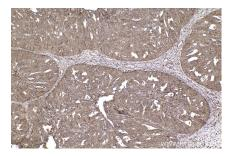
Synonyms

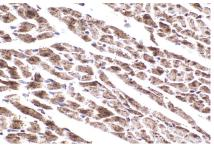
MTX1,metaxin 1,Metaxin-1,MTX,MTXN

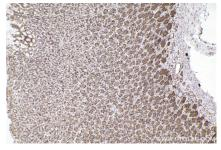
For technical support and original validation data for this product please contact: T: 1 (888) 4PTGLAB (1-888-478-4522) (toll E: proteintech@ptglab.com free in USA), or 1(312) 455-8498 (outside W: ptglab.com USA)

This product is exclusively available under Proteintech Group brand and is not available to purchase from any other manufacturer.

Selected Validation Data







Immunohistochemical analysis of paraffinembedded human ovary cancer tissue slide using KHC2430 (MTX1 IHC Kit).

Immunohistochemical analysis of paraffinembedded rat heart tissue slide using KHC2430 (MTX1 IHC Kit).

Immunohistochemical analysis of paraffinembedded rat stomach tissue slide using KHC2430 (MTX1 IHC Kit).