

For Research Use Only

IHCeasy CCDC93 Ready-To-Use IHC Kit

Catalog Number: KHC2538

General Information

Sample type: FFPE tissue Cited sample type: Reactivity: Human, Mouse, Rat **Cited Reactivity:**

Assay type: Immunohistochemistry Primary antibody type: Rabbit Polyclonal Secondary antibody type: Polymer-HRP-Goat anti-Rabbit

Kit Component

Size	Concentration
100 mL	50×
100 mL ×2	20×
5 mL	RTU
5 mL	RTU
5 mL	RTU
0.2 mL	RTU
4 mL	RTU
5 mL	RTU
5 mL	RTU
5 mL	RTU
1 slide (Optional)	FFPE
1 Сору	
1 Сору	
	100 mL 100 mL ×2 5 mL 5 mL 5 mL 0.2 mL 4 mL 5 mL 5 mL 5 mL 5 mL 1 slide (Optional) 1 Copy

Storage Instructions

All the reagents are stored at 2-8°C. The kit is stable for 6 months from the date of receipt.

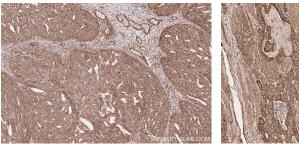
Synonyms

CCDC93,Coiled-coil domain-containing protein 93

For technical support and original validation data for this product please contact: T: 1 (888) 4PTGLAB (1-888-478-4522) (toll E: proteintech@ptglab.com free in USA), or 1(312) 455-8498 (outside W: ptglab.com USA)

This product is exclusively available under Proteintech Group brand and is not available to purchase from any other manufacturer.

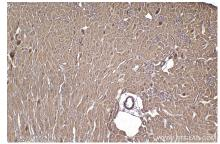
Selected Validation Data



Immunohistochemical analysis of paraffinembedded human ovary cancer tissue slide using KHC2538 (CCDC93 IHC Kit).



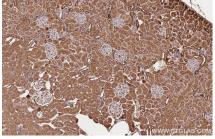
Immunohistochemical analysis of paraffinembedded human stomach cancer tissue slide using KHC2538 (CCDC93 IHC Kit).



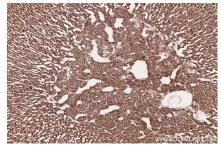
Immunohistochemical analysis of paraffinembedded mouse kidney tissue slide using KHC2538 (CCDC93 IHC Kit).



Immunohistochemical analysis of paraffinembedded mouse adrenal gland tissue slide using KHC2538 (CCDC93 IHC Kit).



Immunohistochemical analysis of paraffinembedded rat kidney tissue slide using KHC2538 (CCDC93 IHC Kit).



Immunohistochemical analysis of paraffinembedded rat adrenal gland tissue slide using KHC2538 (CCDC93 IHC Kit).