

For Research Use Only

IHCeasy TBRG4 Ready-To-Use IHC Kit

Catalog Number: KHC2774

General Information

Sample type: FFPE tissue Cited sample type: Reactivity: Human, Mouse, Rat **Cited Reactivity:**

Assay typ Immunohistochemistry Primary antibody type: Rabbit Polyclonal Secondary antibody type: Polymer-HRP-Goat anti-Rabbit

Kit Component

Component	Size	Concentration
Antigen Retrieval Buffer	100 mL	50×
Washing Buffer	100 mL ×2	20×
Blocking Buffer	5 mL	RTU
Primary Antibody	5 mL	RTU
Secondary Antibody	5 mL	RTU
Chromogen Component A	0.2 mL	RTU
Chromogen Component B	4 mL	RTU
Signal Enhancer	5 mL	RTU
Counter Staining Reagent	5 mL	RTU
Mounting Media	5 mL	RTU
Control Slide	1 slide (Optional)	FFPE
Datasheet	1 Сору	
Manual	1 Сору	

Storage Instructions

All the reagents are stored at 2-8°C. The kit is stable for 6 months from the date of receipt.

Background

TBRG4 is also named as CPR2(Cell cycle progression restoration protein 2), FASTKD4(FAST kinase domain-containing protein 4), KIAA0948 and belongs to the FAST kinase family. This protein contains multiple putative leucine zipper domains characteristic of transcription factors and it may play a role in cell cycle progression.

Synonyms

CPR2, FAST kinase domain-containing protein 4, FASTKD4, KIAA0948, Protein TBRG4

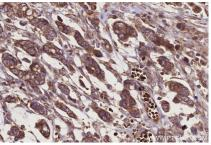
For technical support and original validation data for this product please contact: T: 1 (888) 4PTGLAB (1-888-478-4522) (toll E: proteintech@ptglab.com free in USA), or 1(312) 455-8498 (outside W: ptglab.com USA)

This product is exclusively available under Proteintech Group brand and is not available to purchase from any other manufacturer.

Selected Validation Data



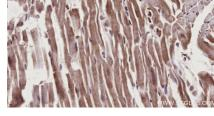
Immunohistochemical analysis of paraffinembedded human appendicitis tissue slide using KHC2774 (TBRG4 IHC Kit).



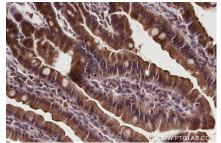
Immunohistochemical analysis of paraffin-

embedded human stomach cancer tissue

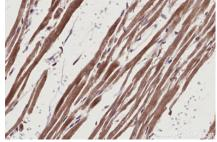
slide using KHC2774 (TBRG4 IHC Kit).



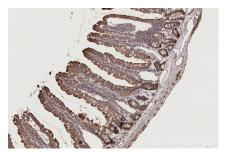
Immunohistochemical analysis of paraffinembedded mouse heart tissue slide using KHC2774 (TBRG4 IHC Kit).



Immunohistochemical analysis of paraffinembedded mouse small intestine tissue slide using KHC2774 (TBRG4 IHC Kit).



Immunohistochemical analysis of paraffinembedded rat heart tissue slide using KHC2774 (TBRG4 IHC Kit).



Immunohistochemical analysis of paraffinembedded rat small intestine tissue slide using KHC2774 (TBRG4 IHC Kit).