For Research Use Only

Hemoglobin alpha Recombinant Matched Antibody Pair, PBS Only



Conjugate:

Full name:

Unconjugated

Catalog Number: MP00239-3

Capture Antibody Information

Catalog Number: Clone ID: 83185-4-PBS 240049H3 Host: Reactivity:

Rabbit human hemoglobin, alpha 1

Gene ID: Immunogen Catalog Number: Isotype Ag6040 3039

Purification Method: Protein A purification

Detection Antibody Information

Catalog Number: Clone ID: Conjugate: 83185-3-PBS 240049D2 Unconjugated Reactivity: Full name: Rabbit human hemoglobin, alpha 1

Isotype: GenBank: Gene ID: IgG BC050661 3039

Purification Method: Immunogen Catalog Number:

Protein A purification Ag6040

Applications

Tested Applications:

0.156-10 ng/mL (Sandwich ELISA) Sandwich ELISA

Recommended Dilutions:

It is recommended that this reagent should be titrated in each testing system to obtain optimal results.

Product Information

MP00239-3 targets Hemoglobin alpha in immunoassays as a matched antibody pair. Validated in Sandwich ELISA.

Capture antibody: Hemoglobin Alpha Recombinant antibody, PBS Only (Capture/Detector) 83185-4-PBS (240049H3). 100 µg. Concentration 1 mgl/ml.

Detection antibody: Hemoglobin Alpha Recombinant antibody, PBS Only (Capture/Detector) 83185-3-PBS (240049D2). 100 µg. Concentration 1 mgl/ml.

Unconjugated rabbit recombinant monoclonal antibody pair in PBS only storage buffer at a concentration of 1 mg/mL, ready for conjugation. Created using Proteintech's proprietary in-house recombinant technology. Recombinant production enables unrivalled batch-to-batch consistency, easy scale-up, and future security of supply.

Matched antibody pairs are designed for use in a variety of assays and platforms that require matched antibody

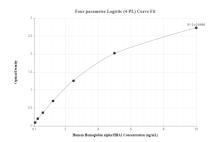
Antibody use should be optimized for each application and assay.

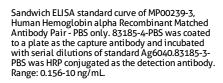
Storage

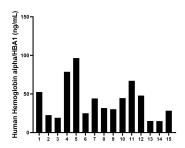
Storage:

Store at -80°C. Storage buffer: PBS only

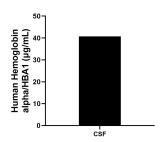
Selected Validation Data







Serum of fifteen individual healthy human was measured. The Hemoglobin alpha concentration of detected samples was determined to be 41.2 pg/mL with a range of 14.8-96.6 ng/mL



The mean Hemoglobin alpha concentration was determined to be 40.7 $\mu g/mL$ in Human CSF