For Research Use Only

## MLH1 Recombinant Matched Antibody Pair, PBS Only

www.ptglab.com

Catalog Number: MP01140-2

**Capture Antibody** Information

**Detection Antibody** 

Information

**Applications** 

Catalog Number: Clone ID: 84208-4-PBS 241472H5 Host: Reactivity: Rabbit human

Isotype: Immunogen Catalog Number: Ag2319

**Purification Method:** Protein A purification

Catalog Number: Clone ID: 84208-3-PBS 241472D7 Host: Reactivity:

Rabbit human Isotype: GenBank: IgG BC006850

**Purification Method:** Immunogen Catalog Number:

Protein A purification Ag2319

**Tested Applications:** 

Cytometric bead array, Sandwich

**ELISA** 

0.313-40 ng/mL (Cytometric Bead

Conjugate: Unconjugated

Full name:

mutL homolog 1, colon cancer, nonpolyposis type 2 (E. coli)

Gene ID: 4292

Conjugate: Unconjugated

Full name: mutL homolog 1, colon cancer,

nonpolyposis type 2 (E. coli)

Gene ID: 4292

62.5-4000 pg/mL (Sandwich ELISA)

Recommended Dilutions:

It is recommended that this reagent should be titrated in each testing system to obtain optimal results.

## **Product Information**

MP01140-2 targets MLH1 in immunoassays as a matched antibody pair. Validated in Cytometric bead array, Sandwich ELISA.

Capture antibody: MLH1 Recombinant antibody, PBS Only (Capture) 84208-4-PBS (241472H5). 100 µg. Concentration 1 mg/ml.

Detection antibody: MLH1 Recombinant antibody, PBS Only (Capture/Detector) 84208-3-PBS (241472D7). 100 µg. Concentration 1 mg/ml.

 $Unconjugated\ rabbit\ recombinant\ monoclonal\ antibody\ pair\ in\ PBS\ only\ storage\ buffer\ at\ a\ concentration\ of\ 1$ mg/mL, ready for conjugation. Created using Proteintech's proprietary in-house recombinant technology. Recombinant production enables unrivalled batch-to-batch consistency, easy scale-up, and future security of supply.


Matched antibody pairs are designed for use in a variety of assays and platforms that require matched antibody

Antibody use should be optimized for each application and assay.

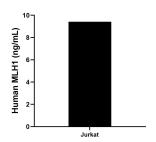
Storage

Store at -80°C. Storage buffer: PBS only

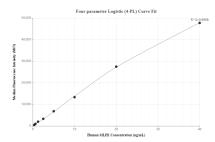
## **Selected Validation Data**



Sandwich ELISA standard curve of MP01140-2, Human MLH1 Recombinant Matched Antibody Pair-PBS only. 84208-4-PBS was coated to a plate as the capture antibody and incubated with serial dilutions of standard Ag2319. 84208-3-PBS was HRP conjugated as the detection antibody. Range: 62.5-4000 pg/mL



The mean MLH1 concentration was determined to be 9.42 ng/mL in Jurkat cell extract based on a 1.6 mg/mL extract load.



Cytometric bead array standard curve of MP01140-2, MLH1 Recombinant Matched Antibody Pair, PBS Only. Capture antibody: 84208-4-PBS. Detection antibody: 84208-3-PBS. Standard: Ag2319. Range: 0.313-40 ng/mL