For Research Use Only

INTS1 Recombinant Matched Antibody Pair, PBS Only




Catalog Number: MP01233-3

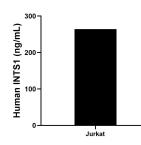
| Capture Antibody Information | Catalog Number: 84339-4-PBS | Clone ID: 241627F5 | Conjugate: Unconjugated |
|-----------------------------------|--|--|--|
| | Host: Rabbit | Reactivity: human | Full name: integrator complex subunit 1 |
| | Isotype: IgG | Immunogen Catalog Number: Ag35428 | Gene ID: 26173 |
| | Purification Method: Protein A purification | | |
| Detection Antibody Information | Catalog Number: 84339-3-PBS | Clone ID: 241627E12 | Conjugate: Unconjugated |
| | Host: | Reactivity: | Full name: |
| | Rabbit | human | integrator complex subunit 1 |
| | lsotype: IgG | GenBank: BC069262 | Gene ID: 26173 |
| | Purification Method: Protein A purification | Immunogen Catalog Number: Ag35428 | |
| Applications | Tested Applications: Cytometric bead array, Sandwich ELISA | Range: 0.625-80 ng/mL (Cytometric Bead Array) 0.313-20 ng/mL (Sandwich ELISA) | Recommended Dilutions: It is recommended that this reagent should be titrated in each testing system to obtain optimal results. |
| Product Information | MP01233-3 targets INTS1 in immunoassays as a matched antibody pair. Validated in Cytometric bead array, Sandwich ELISA. | | |
| | Capture antibody: INTS1 Recombinant antibody, PBS Only (Capture) 84339-4-PBS (241627F5). 100 µg. Concentration 1 mg/ml. | | |
| | Detection antibody: INTS1 Recombinant antibody, PBS Only (Detector) 84339-3-PBS (241627E12). 100 µg. Concentration 1 mg/ml. | | |
| | Unconjugated rabbit recombinant monoclonal antibody pair in PBS only storage buffer at a concentration of 1 mg/mL, ready for conjugation. Created using Proteintech's proprietary in-house recombinant technology. Recombinant production enables unrivalled batch-to-batch consistency, easy scale-up, and future security of supply. | | |
| | Matched antibody pairs are designed for use in a variety of assays and platforms that require matched antibody pairs. | | |
| | Antibody use should be optimized for each application and assay. | | |
| | | | |
| Storage | Storage: Store at -80°C. Storage buffer: PBS only | | |

For technical support and original validation data for this product please contact:T: 1 (888) 4PTGLAB (1-888-478-4522) (toll free
in USA), or 1(312) 455-8498 (outside USA)E: proteintech@ptglab.comW: ptglab.com

This product is exclusively available under Proteintech Group brand and is not available to purchase from any other manufacturer.


Selected Validation Data





Sandwich ELISA standard curve of MP01233-3, Human INTS1 Recombinant Matched Antibody Pair - PBS only. 84339-4-PBS was coated to a plate as the capture antibody and incubated with serial dilutions of standard Ag35428. 84339-3-PBS was HRP conjugated as the detection antibody. Range: 0.313-20 ng/mL

The mean INTS1 concentration was determined to be 264.26 ng/mL in Jurkat cell extract based on a 1.50 mg/mL extract load.



Cytometric bead array standard curve of MP01233-3, INT51 Recombinant Matched Antibody Pair, PBS Only. Capture antibody: 84339-4-PBS. Detection antibody: 84339-3-PBS. Standard: Ag35428. Range: 0.625-80 ng/mL