For Research Use Only

IL12RB1 Recombinant Matched Antibody Pair, PBS Only



Catalog Number: MP01262-2

Capture Antibody Information

Catalog Number: 84391-3-PBS

Reactivity: Host: Rabbit human Isotype:

Purification Method: Protein A purification

Detection Antibody Information

Catalog Number: 84391-4-PBS Host: Rabbit

Isotype: IgG **Purification Method:**

Protein A purification

Applications

Tested Applications:

Cytometric bead array, Sandwich

ELISA

Clone ID:

Clone ID:

241661D7

Reactivity:

GenBank:

BC029121

human

241661A10

0.781-50 ng/mL (Cytometric Bead Arrav)

0.313-20 ng/mL (Sandwich ELISA)

Conjugate: Unconjugated Full name:

interleukin 12 receptor, beta 1

Gene ID: 3594

Conjugate: Unconjugated Full name:

interleukin 12 receptor, beta 1

Gene ID: 3594

Recommended Dilutions:

It is recommended that this reagent should be titrated in each testing system to obtain optimal results.

Product Information

MP01262-2 targets IL12RB1 in immunoassays as a matched antibody pair. Validated in Cytometric bead array, Sandwich ELISA.

Capture antibody: IL12RB1 Recombinant antibody, PBS Only (Capture) 84391-3-PBS (241661A10). 100 µg. Concentration 1 mg/ml.

Detection antibody: IL12RB1 Recombinant antibody, PBS Only (Detector) 84391-4-PBS (241661D7). 100 µg. Concentration 1 mg/ml.

 $Unconjugated\ rabbit\ recombinant\ monoclonal\ antibody\ pair\ in\ PBS\ only\ storage\ buffer\ at\ a\ concentration\ of\ 1$ mg/mL, ready for conjugation. Created using Proteintech's proprietary in-house recombinant technology. Recombinant production enables unrivalled batch-to-batch consistency, easy scale-up, and future security of supply.


Matched antibody pairs are designed for use in a variety of assays and platforms that require matched antibody

Antibody use should be optimized for each application and assay.

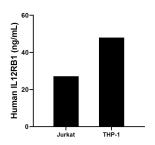
Storage

Store at -80°C. Storage buffer: PBS only

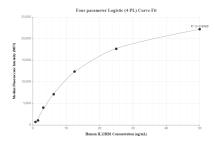
Selected Validation Data



Sandwich ELISA standard curve of MP01262-2, Human IL12RB1 Recombinant Matched Antibody Pair - PBS only. 84391-3-PBS was coated to a plate as the capture antibody and incubated with serial dilutions of standard RP00005. 84391-4-PBS was HRP conjugated as the detection antibody. Range: 0.313-20 ng/mL



The mean IL12RB1 concentration was determined to be 27.14 ng/mL in Jurkat cell extract based on a 1.9 mg/mL extract load and 48.02 ng/mL in THP-1 cell extract based on a 1.5 mg/mL extract load.



Cytometric bead array standard curve of MP01262-2, IL12RB1 Recombinant Matched Antibody Pair, PBS Only. Capture antibody: 84391-3-PBS. Detection antibody: 84391-4-PBS. Standard: RP00005. Range: 0.781-50 ng/mL.