For Research Use Only

RAB21 Recombinant Matched Antibody Pair, PBS Only



Conjugate:

Full name:

Unconjugated

Catalog Number: MP01552-1

Capture Antibody Information

Catalog Number: Clone ID: 84776-3-PBS 242117C6
Host: Reactivity:

Rabbit human RAB21, member RAS oncogene family

Isotype:Immunogen Catalog Number:Gene ID:IgGAg3529123011

Purification Method: Protein A purification

Detection Antibody Information

 Catalog Number:
 Clone ID:
 Conjugate:

 84776-4-PBS
 242117E9
 Unconjugated

 Host:
 Reactivity:
 Full name:

Rabbit human RAB21, member RAS oncogene family

 Isotype:
 GenBank:
 Gene ID:

 IgG
 NM_014999
 23011

Purification Method: Immunogen Catalog Number:

Protein A purification Ag35291

Applications

Tested Applications:

Cytometric bead array, Sandwich

ELISA

Range:

0.625-80 ng/mL (Cytometric Bead

Array)
39.1-2500 pg/mL (Sandwich ELISA)

Recommended Dilutions:

It is recommended that this reagent should be titrated in each testing system to obtain optimal results.

Product Information

in USA), or 1(312) 455-8498 (outside USA)

MPO1552-1 targets RAB21 in immunoassays as a matched antibody pair. Validated in Cytometric bead array, Sandwich ELISA.

Capture antibody: RAB21 Recombinant antibody, PBS Only (Capture) 84776-3-PBS (242117C6). 100 µg. Concentration 1 mgl/ml.

Detection antibody: RAB21 Recombinant antibody, PBS Only (Detector) 84776-4-PBS (242117E9). 100 µg. Concentration 1 mgl/ml.

Unconjugated rabbit recombinant monoclonal antibody pair in PBS only storage buffer at a concentration of 1 mg/mL, ready for conjugation. Created using Proteintech's proprietary in-house recombinant technology.

Recombinant production enables unrivalled batch-to-batch consistency, easy scale-up, and future security of supply.


Matched antibody pairs are designed for use in a variety of assays and platforms that require matched antibody pairs.

Antibody use should be optimized for each application and assay.

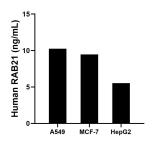
Storage

Storage: Store at -80°C. Storage buffer: PBS only


Selected Validation Data



Sandwich ELISA standard curve of MP01552-1, Human RAB21 Recombinant Matched Antibody Pair - PBS only. 84776-3-PBS was coated to a plate as the capture antibody and incubated with serial dilutions of standard Ag35291. 84776-4-PBS was HRP conjugated as the detection antibody. Range: 39.1-2500 pg/mL



The mean RAB21 concentration was determined to be 10.3 ng/mL in A549 cell extract based on a 2.5 mg/mL extract load, 9.5 ng/mL in MCF-7 cell extract based on a 1.2 mg/mL extract load and 5.5 ng/mL in HepG2 cell extract based on a 2.3 mg/mL extract load.



Cytometric bead array standard curve of MP01552-1, RAB21 Recombinant Matched Antibody Pair, PBS Only. Capture antibody: 84776-3-PBS. Detection antibody: 84776-4-PBS. Standard: Ag35291. Range: 0.625-80 ng/mL