For Research Use Only

ZEB1 Recombinant Matched Antibody Pair, PBS Only

www.ptglab.com

Catalog Number: MP02086-1

Capture Antibody Information

Catalog Number: Clone ID: 85729-6-PBS 243139C5 Host: Reactivity:

Rabbit human zinc finger E-box binding homeobox 1

Isotype Immunogen Catalog Number: Gene ID: Ag16204 6935

Purification Method: Protein A purification

Detection Antibody Information

Catalog Number: Clone ID: Conjugate: 85729-5-PBS 243139H4 Unconjugated Host: Reactivity:

Rabbit human zinc finger E-box binding homeobox 1

Isotype: GenBank: Gene ID: IgG BC112392 6935

Purification Method: Immunogen Catalog Number:

Protein A purification Ag16204

Applications

Tested Applications:

Cytometric bead array, Sandwich

ELISA

Range:

0.625-80 ng/mL (Cytometric Bead

39.1-2500 pg/mL (Sandwich ELISA)

Recommended Dilutions:

Conjugate:

Full name:

Unconjugated

It is recommended that this reagent should be titrated in each testing system to obtain optimal results.

Product Information

MPO2086-1 targets ZEB1 in immunoassays as a matched antibody pair. Validated in Cytometric bead array, Sandwich ELISA.

Capture antibody: ZEB1 Recombinant antibody, PBS Only (Capture) 85729-6-PBS (243139C5). 100 µg. Concentration 1 mg/ml.

Detection antibody: ZEB1 Recombinant antibody, PBS Only (Detector) 85729-5-PBS (243139H4). 100 µg. Concentration 1 mg/ml.

 $Unconjugated\ rabbit\ recombinant\ monoclonal\ antibody\ pair\ in\ PBS\ only\ storage\ buffer\ at\ a\ concentration\ of\ 1$ mg/mL, ready for conjugation. Created using Proteintech's proprietary in-house recombinant technology. Recombinant production enables unrivalled batch-to-batch consistency, easy scale-up, and future security of supply.

Matched antibody pairs are designed for use in a variety of assays and platforms that require matched antibody

Antibody use should be optimized for each application and assay.


Storage

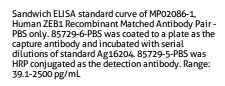
Store at -80°C. Storage buffer: PBS only

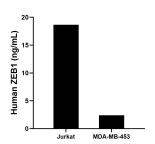
in USA), or 1(312) 455-8498 (outside USA)

E: proteintech@ptglab.com W: ptglab.com

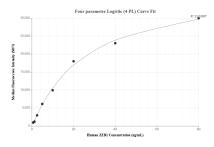
Selected Validation Data







The mean ZEB1 concentration was determined to be 18.65 ng/mL in Jurkat cell extract based on a 1.9 mg/mL extract load and 2.41 ng/mL in MDA-MB-453 cell extract based on a 1.5 mg/mL extract load.



Cytometric bead array standard curve of MP02086-1, ZEB1 Recombinant Matched Antibody Pair, PBS Only. Capture antibody: 85729-6-PBS. Detection antibody: 85729-5-PBS. Standard: Ag16204. Range: 0.625-80 ng/mL