For Research Use Only

CD25/IL-2RA Monoclonal Matched Antibody Pair, PBS Only



Conjugate:

Full name:

Unconjugated

Catalog Number: MP50073-1

Capture Antibody Information Catalog Number: Clone ID: 68698-1-PBS 1A1B2
Host: Reactivity:

Mouse human interleukin 2 receptor, alpha

Isotype:Immunogen Catalog Number:Gene ID:IgG1Eg04083559

Purification Method: Protein G purification

Detection Antibody Information

Catalog Number:Clone ID:Conjugate:68698-2-PBS1F3B5UnconjugatedHost:Reactivity:Full name:

Mouse human interleukin 2 receptor, alpha

 Isotype:
 GenBank:
 Gene ID:

 IgG2a
 BC156627
 3559

Purification Method: Immunogen Catalog Number:

Protein A purification Eg0408

Applications

Tested Applications: Ra

Sandwich ELISA 78.1-2500 pg/mL (Sandwich ELISA)

It is recommended that this reagent should be titrated in each testing system to obtain optimal results.

Recommended Dilutions:

Product Information

in USA), or 1(312) 455-8498 (outside USA)

MP50073-1 targets CD25/IL-2RA in immunoassays as a matched antibody pair. Validated in Sandwich ELISA.

Capture antibody: CD25/IL-2RA Monoclonal antibody, PBS Only (Capture) 68698-1-PBS (1A1B2). 100 µg. Concentration 1 mg/ml.

Detection antibody: CD25/IL-2RA Monoclonal antibody, PBS Only (Detector) 68698-2-PBS (1F3B5). 100 µg. Concentration 1 mg/ml.

Unconjugated mouse monoclonal antibody pair in PBS only storage buffer at a concentration of 1 mg/mL, ready for conjugation.

Matched antibody pairs are designed for use in a variety of assays and platforms that require matched antibody pairs.

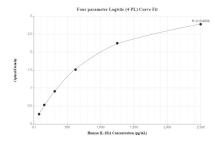
Antibody use should be optimized for each application and assay.

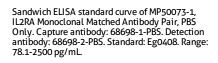
Storage

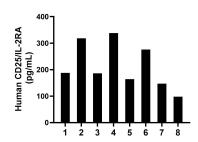
Storage: Store at -80°C. Storage buffer: PBS only

W: ptglab.com

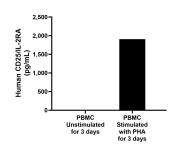
Selected Validation Data







Serum of eight individual healthy human donors was measured. The CD25/IL-2RA concentration of detected samples was determined to be 214.4 pg/mL with a range of 98.2-337.8 pg/mL



Human peripheral blood mononuclear cells (PBMC) were cultured unstimulated or stimulated with 10 µg/mL PHA for 3 days. The mean CD25/IL-2RA concentration was undetectable in unstimulated PBMC supernatant, 1,906.3 pg/mL in PHA stimulated PBMC supernatant.