For Research Use Only

## PE Anti-Human CD72 Rabbit Recombinant Antibody

Catalog Number: PE-98090



**Basic Information** 

Catalog Number:

PE-98090

Size:

100tests, 5 ul/test

Source: Rabbit

Isotype:

GenBank Accession Number:

BC030227

GeneID (NCBI):

UNIPROT ID: P21854

Full Name: CD72 molecule

Calculated MW:

359 aa, 40 kDa

**Purification Method:** 

Protein A purification

CloneNo.: 241300C1

Excitation/Emission maxima

wavelengths:

496 nm, 565 nm / 578 nm

**Applications** 

**Tested Applications:** 

Species Specificity:

human

## **Background Information**

CD72 is a type II transmembrane glycoprotein of 39-45 kDa and is expressed as a disulphide-linked homodimer (PMID: 1711157). CD72 is a pan B-cell marker covering the full range of differentiation from the very early stages of B cells to mature surface Ig+B cells (PMID: 1384316). It is expressed in all stages of B cell development except plasma cells. CD72 is also expressed by dendritic cells, tissue macrophages in the red pulp of the spleen and von Kupffer cells in the liver (PMID: 8561576; 1384316). CD72 is the ligand for CD5 (PMID: 1711157). CD72 is a negative regulator of BCR signaling (PMID: 9590210). Interaction of CD100 with CD72 strictly tunes the strength of BCR signals and is essential for maintaining immunological homeostasis as well as generating a proper immune response (PMID: 16113236).

Storage


Storage:


Store at 2-8°C. Avoid exposure to light. Stable for one year after shipment.

Storage Buffer

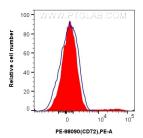
PBS with 0.09% sodium azide and 0.5% BSA, pH7.3

## **Selected Validation Data**





1x10^6 human PBMCs were surface stained with CoraLite® Plus 647 Anti-Human CD19 (4G7) Mouse IgG2a Recombinant Antibody (CL647-65562, Clone: 4G7) and 5 ul PE Anti-Human CD72 Rabbit RecAb (PE-98090, Clone:241300C1) or PE Rabbit IgG Isotype Control RecAb (PE-98136, Clone: 240953C9). Cells were not fixed. Lymphocyte were gated.



1x10^6 human PBMCs were surface stained with 5 ul PE Anti-Human CD72 Rabbit RecAb (PE-98090, Clone: 241300C1) (red) or PE Rabbit IgG Isotype Control RecAb (PE-98136, Clone: 240953C9) (blue). Cells were not fixed. Lymphocyte were gated.