For Research Use Only

FcZero-rAb™ PE Anti-Human CD48 Rabbit Recombinant Antibody

Catalog Number: PE-FcA98170



Basic Information

Applications

Catalog Number: PE-FcA98170

BC016182 GeneID (NCBI): **Purification Method:** Protein A purification

Size:

GenBank Accession Number:

CloneNo.:

100tests, 5 ul/test

241389F8

Source: Rabbit

Full Name: CD48 molecule Excitation/Emission maxima wavelengths:

Isotype:

Calculated MW: 43 kDa

496 nm, 565 nm / 578 nm

Immunogen Catalog Number:

EG1005

Tested Applications:

Positive Controls:

Species Specificity:

human

FC: human peripheral blood leukocytes,

Background Information

Signaling lymphocytic activation molecule family 2 (SLAMF2, CD48) is an adhesion and costimulatory molecule expressed constitutively on most hematopoietic cells, particularly in antigen-presenting cells (APC). CD48 is expressed on all the hematopoietic cells, both in humans and mice, except for murine neutrophils and long-term HSC. CD48 exists as both a membrane-bound (mCD48) and a soluble (sCD48) form. CD48 can activate T cells, antigen-presenting cells and granulocytes, by binding to CD2 or bacterial FimH, and through cell intrinsic effects. Interactions between CD48 and its high-affinity ligand CD244 are more complex, with both stimulatory and inhibitory outcomes. CD48 expression is increased in autoimmunity and allergy diseases, and anti-CD48 monoclonal antibodies have been shown to attenuate experimental autoimmune encephalomyelitis.


Storage


Store at 2-8°C. Avoid exposure to light. Stable for one year after shipment.

Storage Buffer


PBS with 0.09% sodium azide and 0.5% BSA, pH7.3

Selected Validation Data





1x10^6 human peripheral blood leukocytes were surface stained with 5 ul PE Anti-Human CD48 Rabbit RecAb (PE-FcA98170, Clone: 241389F8) or PE Rabbit IgG Isotype Control RecAb (PE-FcA98136, Clone: 240953C9). Cells were not fixed.



1x10^6 human peripheral blood leukocytes were surface stained with 5 ul PE Anti-Human CD48 Rabbit RecAb (PE-FcA98170, Clone: 241389F8) (red) or PE Rabbit IgG Isotype Control RecAb (PE-FcA98136, Clone: 240953C9) (blue). Cells were not fixed.