For Research Use Only DAB kit (IHC) Catalog Number: PR30018



www.ptglab.com

Description

The HRP enzyme-labelled anti-mouse/rabbit secondary antibody binds specifically to the heavy and light chains of mouse and rabbit IgG. It passes through the diaminobenzidine (DAB) chromogenic solution to form a tan insoluble product. It is mainly used for immunohistochemical staining.

Product Information

Components	Size						
Solution A	20 mL	100 mL	1 L	5 L	10 L	50 L	100 L
Solution B	1 mL	5 mL	0.05 L	0.25 L	0.5 L	2.5 L	5 L

Package

 $20\,\text{mL}/100\,\text{mL}/1\text{L}/5\text{L}/10\text{L}/50\text{L}/100\text{L}$

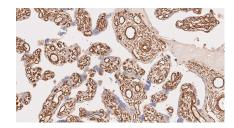
Storage

Store at 2-8°C away from light, valid for 18 months.

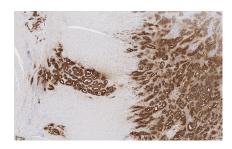
Cautions

- 1. This product is used in immunohistochemistry experiments only.
- ${\bf 2.\,Appropriate\,precautions\,should\,be\,taken\,to\,avoid\,the\,reagents'\,contact\,with\,skin\,and\,eyes.}$
- 3. This product is for scientific research use only. If you need to use it for diagnosis, please contact us for the record of product.

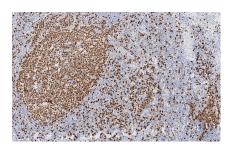
Validation Data



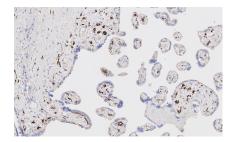
Immunohistochemistry of 80232-1-RR (Vim rabbit recombinant antibody, 1:5000) in human placenta tissue. PR30018 (DAB) was used as substrate.



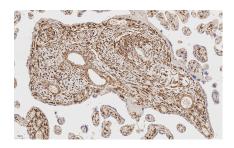
Immunohistochemistry of 68377-1-Ig (CEA mouse monoclonal antibody, 1:2000) in human rectal cancer tissue. PR30018 (DAB) was used as substrate.



Immunohistochemistry of 84192-4-RR (Ki67 rabbit recombinant antibody, 1:10000) in human tonsillitis tissue. PR30018 (DAB) was used as



Immunohistochemistry of 68218-1-Ig (CD163 mouse monoclonal antibody, 1:5000) in human placenta tissue. PR30018 (DAB) was used as substrate.



Immunohistochemistry of 67793-1-Ig (Desmin mouse monoclonal antibody, 1:2000) in human placenta tissue. PR30018 (DAB) was used as substrate.